

Power A Free Life



CONTENTS

ECOFLOW STORY	01
POWER ANYWHERE	03
OUR TECHNOLOGY	04
RIVER 600	10
RIVER 600 MAX	11
RIVER 600 PRO	12
EF DELTA	15
SOLAR PANEL	20
ACCESSORIES	23

ECOFLOW STORY

Our mission is to empower people and communities through portable, clean, reliable power for lasting impact by dethroning the traditional gas generator and reinventing the way the world accesses energy.

Now, EcoFlow leverages this knowledge and experience to build products that are thoughtful in design, smart and powerful. We strive to reinvent the way people everywhere access to power.

EcoFlow's product lines equip the consumer with an industrial amount of clean, quiet and renewable power for life adventures, work and home backup power.



LITHIUM-ION BATTERY GENERATOR

NO FUEL, NOISE, OR FUMES

No gasoline, toxic fumes, or noise/vibration during operation. This means EcoFlow Power Station is safe to use indoor.

NO MAINTENANCE

It's as easy as keeping it plugged into the wall outlet or solar panel.

NO LOST POWER

Power is stored and consumed as needed, maximizing efficiency.

LOWER COST

Costs 30% less than popular gasoline powered inverter generators over its lifetime.



OUR TECHNOLOGY


Patented X-Stream Technology From 0 to 80% in 1 Hour



For the past three years, we've dedicated our time and energy to create the X-Stream Recharge Technology. This technology provides the fastest recharge rate on the market, recharging 5x times faster than competing brands. This allows EcoFlow products to be fully recharged in two hours using any regular wall outlet.

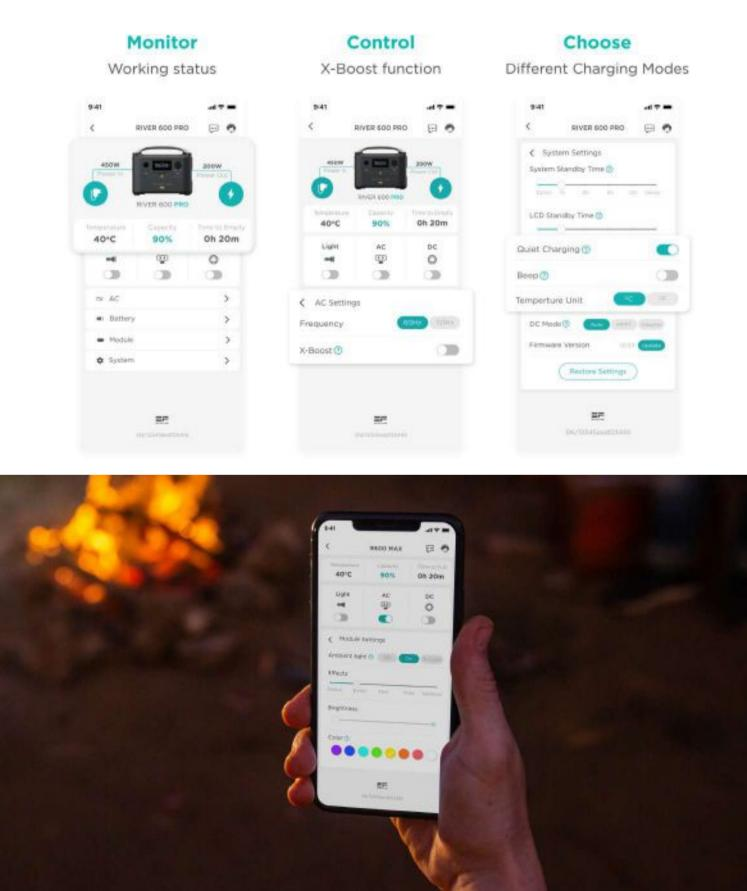
Battery Management System

To extend the performance, life-cycle, and shelf-life of EcoFlow products, we've developed our own proprietary Battery Management System. The Battery Management System regulates all the batteries inside EcoFlow products and takes care of the batteries' health individually using Al algorithms.



ECOFLOW APP

In this wireless world, remote control is the standard. Now you can pair EcoFlow products over Wi-Fi with the EcoFlow mobile app. It does everything right from the palm of your hand.



OUTDOOR

Enjoy your next adventure with full power.

- Van Life
- Camping
- Festivals
- Tailgating















EMERGENCY

Always get prepared for the unpredictable.

- Home Backup
- Disaster Relief
- Medical Devices







PROFESSION

Get the job well down with uninterrupted power.

- DIY
- Film/Photography
- Event Production



OUR PRODUCTS

Our product lines range from the powerful DELTA to the flexible modular RIVER 600 series, which can fulfill most of your power demand in different scenarios.





Portable Power Station

AC Output
600
(Surge 1200W)





RIVER 600 PRO

RIVER 600 PRO is designed for the users searching for the power solution with longer runtime. With the 720Wh lithium-ion battery pack and builtin EcoFlow BMS, RIVER 600 PRO enjoys 500+ lifecycles and it can easily expand to 1440Wh capacity by connecting the RIVER 600 PRO Extra Battery with just a simple cable.





OUTPUTS:

AC Output (x3/x2): 600W (Surge 1200W) USB-A Output (x2): 12W per port, 5V DC, 2.4A USB-A Fast Charge (x1): 28W, 5V DC, 9V DC,12V DC, 2.4A max

USB-C Output (x1): 100W, 5V DC, 9V DC,12V DC, 15V DC, 20V DC, 5A max

Car Power Output (x1): 136W, 13.6V DC, 10A max DC5521 Output (x2): 13.6V DC, 3A Max(per port)

INPUTS:

AC Charge Input Power,X-STREAM: 720W Max AC Charge Input Voltage: 100-120Vac (50Hz/60Hz) (Int'l Version 220-240V) Solar Charge Input: 200W 10-25V DC 12A max Car Charge Input: 12V/24V DC 10A max

BATTERY:

Cell Chemistry: Lithium-ion **Cycle Life:** 500+ Cycles (80%) **Discharge Temp:** -4 to 140°F +/-5°F (-20 to 60°C +/-3°C) **Charge Temp:** 32 to 113°F +/-5°F (0 to 45°C +/-3°C)

GENERAL:

Capacity: 720Wh Weight: 15.8 lbs(7.2kg) Dimensions: 11.3 x 7.3 x 9.96in (28.8 x 18.5 x 25.3cm)









RIVER 600 PRO EXTRA BATTERY

RIVER 600 PRO Extra Battery, with 500+ life cycles, can double the capacity of the whole system when connected to RIVER 600 PRO.





OUTPUTS:

USB-A Output (x2) :5V DC, 2.4A, 12W Max, per port Car Power Output (x1): 136W, 13.6V DC, 10A Max 24V+/- Output: 24-29.2Vdc 1500W Max Expansion Power Port: 600W Max

INPUTS:

Solar Charge Input: 200W 10-25V DC 12A Max Car Charger(Example 2): 12V/24V DC 10A Max Expansion Power Port :500W Max

BATTERY:

Cell Chemistry: Lithium-ion **Cycle Life:** 500+ Cycles (80%) **Discharge Temp:** -4 to 140°F +/-5°F (-20 to 60°C +/-3°C) **Charge Temp:** 32 to 113°F +/-5°F (0 to 45°C +/-3°C)

GENERAL:

Capacity: 720Wh Weight: 15.4 lbs (7kg) Dimensions: 11.3 x 32.4 x 6.5in (28.8 x 21.7 x 16.5cm)

1. LCD Display

Display various conditions of the product.

2. LED Light Control Button

There're three types of LED light: low light, strong light, and SOS rescue signal flash.

3. IOT Reset Button

The IOT reset button is used to reset the Wi-Fi.

4. USB-C 100W Output Port

The 100W USB-C port can support output power up to 100w, which means you could use it to charge Macbook Pro.

5. USB-A Output Ports

Charge a wide array of devices such as your iPhone, tablet, GoPro, speakers, or anything else that could be charged through USB Port.

6. Fast Charge USB-A Output Port

Fast charge-enabled devices can be charged at a maximum output of 28W.

7. Power Button

Press and hold the button to turn RIVER 600 on or off.

8. DC Output Port (Car Outlet, 2 DC 5521 Output Ports) DC Output Indicator

The DC 12V port is used to charge appliances like mini PC, projector, Wi-Fi Router or 12V Light. Car cigarette output port could be used for car fridge.

9. Ventilation Fan

The fan prevents RIVER 600 from overheating.

10. 3*AC Output Sockets (100-120V) 2*AC Output Sockets (220-240V)

The powerful AC output sockets can support your daily home appliances, with the X-boost feature on, it can even used for kettle.

11. AC Power Button

The AC power button controls the AC output of the RIVER 600.

12. Expansion Power Port

This port is used to connect the RIVER 600 PRO Extra Battery to obtain larger capacity.

13. X-STREAM Charging Input Port

The fastest X-stream charging input port in the industry, AC recharge 0-80% in one hour.

14. Overload Protection Switch

When the input current continuously exceeds 10A during a charge, the AC charging port will trigger the overload protection.

15. Power Earth Screw

The power earth screw provides an option to get your RIVER 600 grounded using a grounding cable.

16. Solar Charge/Car Charge Input Port

Support a maximum of two 110W solar panels to be connected in parallel. It also supports 12V/24V car charge up to 10A.





RIVER 600 SERIES COMPARISON







RIVER 600 MAX






RIVER 600 PRO with Extra Battery

Capacity	288Wh	576Wh	720Wh	1440Wh
Battery Chemistry	Lithium-Ion	Lithium-Ion	Lithium-Ion	Lithium-Ion
Shelf Life	1 year	1 year	1 year	1 year
Cycle Life	500+(80%)	500+(80%)	500+(80%)	500+(80%)
AC Output	600W (Surge 1200W)	600W (Surge 1200W)	600W (Surge 1200W)	600W (Surge 1200W)
AC Ports	3	3	3	3
Type-C PD Ports	100W (Support Macbook Pro)	100W (Support Macbook Pro)	100W (Support Macbook Pro)	100W (Support Macbook Pro)
Total Ports	10	10	11	11
Wall Charging	250W Max	500W Max	720W Max	720W Max
Wall Charging Time	1.6 Hours	1.6 Hours	1.6 Hours	3 Hours
Universal Solar Charging(MC4)	0	0	0	0
Solar Panel Charging	200W (110wX2)	200W (110wX2)	200W (110wX2)	200W (110wX2)
Solar Panel Charging Time	*1.6-3 Hours (110wX2)	*3-6 Hours (110wX2)	*4-8 Hours (110wX2)	*8-16Hours (110wX2)
APP	0	0	0	0
Weight	11 lbs	17 lbs	16 lbs	32 lbs

SOLAR PANEL

When you're recharging a portable power station, our monocrystalline solar panel is efficient, reliable, and easy to use. Power in an eco-friendly manner.



60W SOLAR PANEL

The 60W solar panel is lightweight for easy transport and convenient to operate. Plug and power whenever and wherever.

60W SOLAR PANEL:

Rated Power: 60W(+/-5W) * Open Circuit Voltage: 21.6V(Vmp 18.2V) Short Circuit Current: 3.5A(Imp 3.3A) Efciency: 21-22% Cell Type: Monocrystalline silicon

OUTPUT PORTS:

MC4 Solar Port to XT60: 80V (max), up to 10A (max)

GENERAL:

Weight: 7.7 lbs(3.5KG) Solar Panel 4.4lbs (2.0KG) Unfolded Dimensions: 21*32.1*0.8in (53.7*81.5*2cm) Folded Dimensions: 21*16.5*0.8in (53.7*42*2cm)







110W SOLAR PANEL:

Rated Power: 110W(+/-5W) Open Circuit Voltage: 21.7V(Vmp 18.5V) Short Circuit Current: 6.3A(Imp 6.0A) Effciency: 21-22% Cell Type: Monocrystalline silicon

OUTPUT PORTS:

MC4 Solar Port to XT60: 80V(max), up to 10A (max)

GENERAL:

Weight: 13.2 lbs(6KG) Solar Panel 8.8 lbs(4.0KG) **Unfolded Dimension:** 20.2*62.5*0.8in (51.4*158*2.0cm) **Folded Dimension:** 20.2*16.5*0.8in (51.4*42*2.0cm)



110W SOLAR PANEL

Live off the grid with your 110W Solar Panels. Made up of the most efficient monocrystaline silicon cells, recharge EF DELTA or RIVER, and keep your equipment running without interruption.



ACCESSORIES

PRODUCT	NAME	DESCRIPTION
\prec	Solar MC 4 Parallel Connection Cable	Solar MC 4 Parallel Connection Cable can be used to connect 4 or 6 solar panels in parallel to charge your EcoFlow product.
1.2.2.2	Suction Cups for Solar Panel	Suction Cups (8pcs per package): Easy to be sucked on glass, car roof, and other smooth surfaces. It's the best company to fix your solar panels.
O,	MC4 to XT60 Solar Panel Charging Cable	With this EcoFlow MC4 to XT60 cable, a solar panel with a standard MC4 output can be connected to the power station.
6	AC Charging Cable	Connect wall outlet to recharge your power station.
	Car Charging Cable	Connect your car to recharge your power station.
0	DC5521-DC5525 Cable	Connect appliances with DC type port. e.g, computer monitor, mini-computer, LED light, Wi-Fi router.
0	Expansion Power Cable	Connect your RIVER 600 PRO with RIVER 600 PRO extra battery.

Contact us

Contact:



Wholesale, support <u>info@v2future.com</u> (worldwide)



Phonenumber +31 20 760 7880



Marketing info@v2future.com